PAVILION REAL ESTATE INVESTMENT TRUST

2021 Q2 **Business Overview**



5 August 2021

PRIVATE AND CONFIDENTIAL







Disclaimer

The information contained in this document is provided for information purposes only and does not constitute an offer of services or solicitation.

No information or data contained herein may be reproduced by any process whatsoever without written consent.

This presentation, prepared by Pavilion REIT Management Sdn Bhd ("the Manager") may contain certain forward-looking statements and is prepared based on the Manager's current view of future events that may involve certain assumptions, risks and uncertainties. Past performance does not necessarily signify its future performance.

No responsibility is accepted for any direct or indirect damages or consequences as a result of inaccuracy of information reproduced in this document nor for any action taken in reliance thereon.



Table of Contents

Section 1 Overview

Section 2 Financial Results

Section 3 Investors Relation

Section 4 Pavilion Kuala Lumpur Mall

Section 5 Intermark Mall

Section 6 DA MEN Mall

Section 7 Elite Pavilion Mall

Section 8 Pavilion Tower

Section 9 Investment Opportunities / Growth Strategies



1. Overview



Asset Portfolio

Pavilion REIT consists of :

- Pavilion Kuala Lumpur Mall, a 7-storey retail podium, together with a 3-storey retail office block and a 4-storey entertainment annex located at Jalan Bukit Bintang, Kuala Lumpur
- Elite Pavilion Mall, a 10-storey retail mall seamlessly connected to Pavilion Kuala Lumpur Mall
- Intermark Mall, a 6 level retail with rooftop at intersection of Jalan Tun Razak and Jalan Ampang, Kuala Lumpur
- DA MEN Mall, a 5-storey retail mall with a lower ground floor located in USJ Subang Jaya
- Pavilion Tower, a 20-storey office block located adjacent to Pavilion Kuala Lumpur Mall

In the M-REIT market, Pavilion REIT

- has the largest retail mall, by valuation
- within the top 4 in terms of market capitalization
- reviewed by MSCI ESG Research LLC

Sector	Retail	Office
Total Asset Value as at 30 June 2021	RM6,113m	RM134m
(31 Dec 2020)	(RM6,108m)	(RM134m)
Weightage	97.8%	2.2%



2. Financial Results



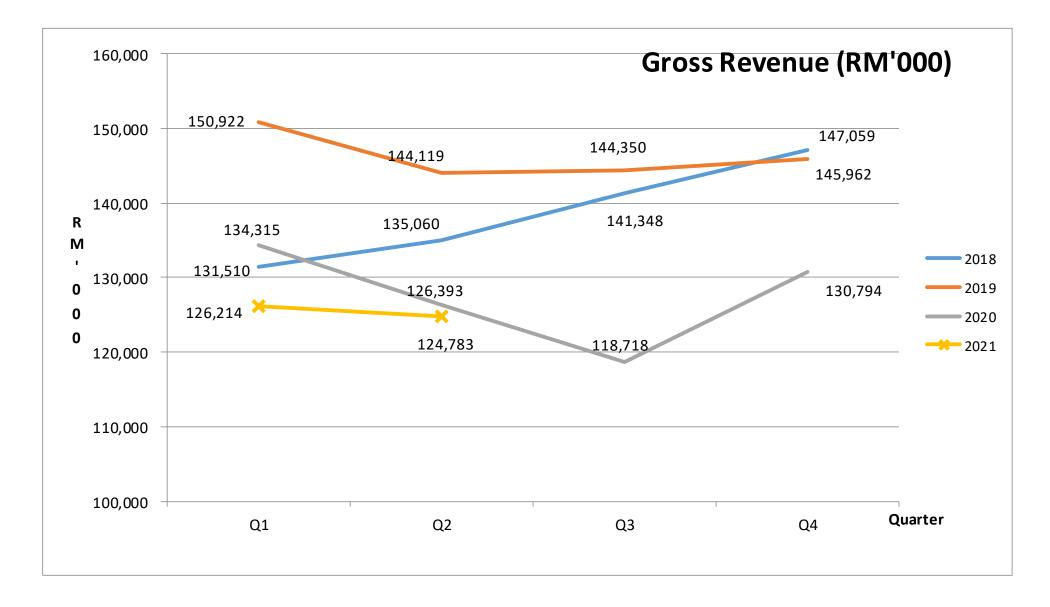
Highlights from Statement of Comprehensive Income – Current Year Quarter against Same Quarter Last Year

	Current Quarter ended 30 June		
	Current Year	Last Year	Favourable /
	(unaudited)	(unaudited)	(Adverse)
	RM'000	RM'000	%
Gross Revenue	124,783	126,392	(1.3)
Property Operating Expenses	77,166	87,324	11.6
Net Property Income	47,617	39,068	21.9
Income before Taxation (excl revaluation deficit / gain)	20,409	9,990	104.3
Distributable Income	22,483	12,153	85.0
Earnings per unit (sen) (excl revaluation deficit / gain)	0.67	0.33	103.0
Proposed / Declared DPU (sen)	0.73	0.40	82.5

Highlights from Statement of Comprehensive Income – Current Year Quarter against Last Preceding Quarter

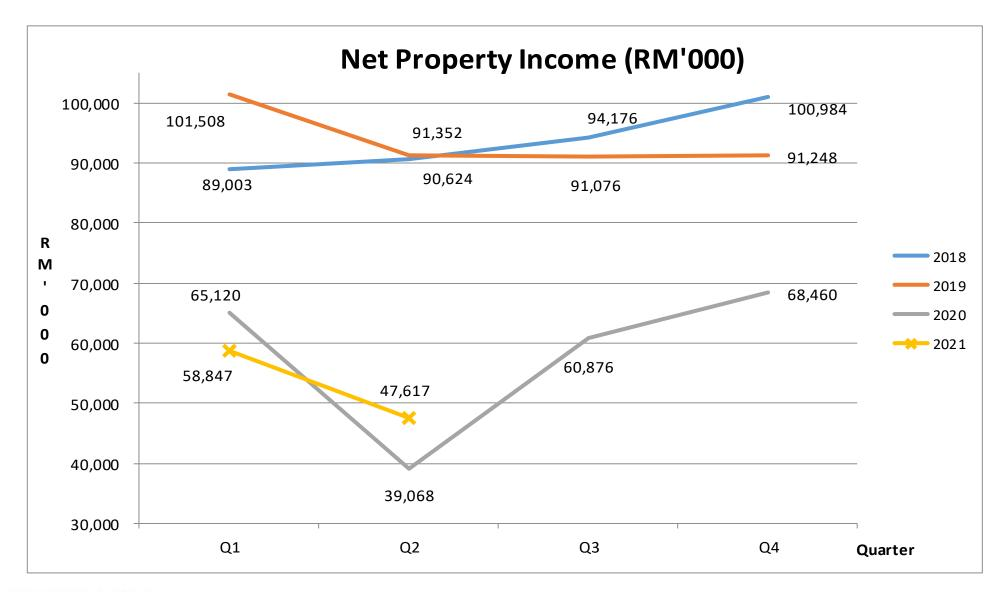
	Quarter ended		
	30 June 2021	31 March 2021	Favourable /
	(unaudited)	(unaudited)	(Adverse)
	RM'000	RM'000	%
Gross Revenue	124,783	126,214	(1.1)
Property Operating Expenses	77,166	67,367	(14.5)
Net Property Income	47,617	58,847	(19.1)
Income before Taxation (excl revaluation deficit / gain)	20,409	31,258	(34.7)
Distributable Income	22,483	33,541	(33.0)
Earnings per unit (sen) (excl revaluation deficit / gain)	0.67	1.03	(35.0)
Proposed / Declared DPU (sen)	0.73	1.10	(33.6)

Pavilion REIT's Gross Revenue (RM'000)





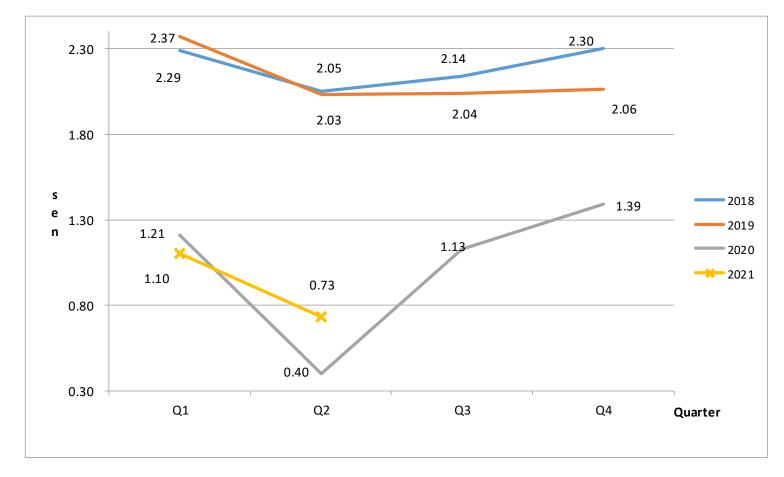
Pavilion REIT's Net Property Income (RM'000)





Pavilion REIT's Distribution (sen)

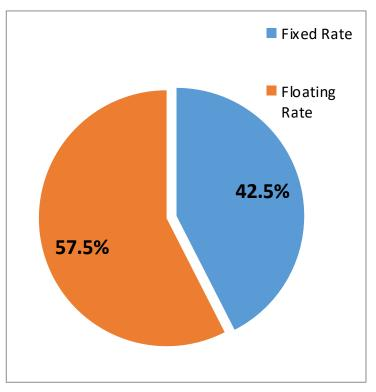
Year	Jan to June (sen)	July to Dec (sen)	Total (sen)	Change
2018	4.34	4.44	8.78	6.6%
2019	4.40	4.10	8.50	(3.2%)
2020	1.61	2.52	4.13	(51.4)%
2021	1.83			



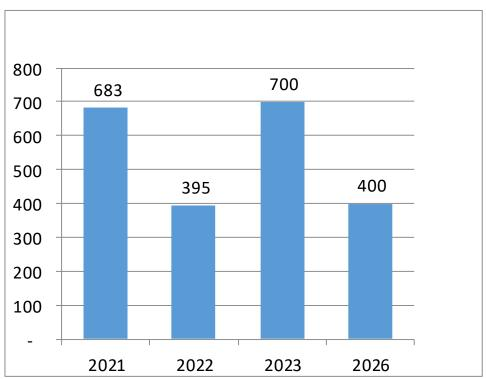


Pavilion REIT Debt as at 30 June 2021

Fixed vs Floating Rate







Average Interest Cost: 4.3%

Gearing: 34.8%



3. Investors Relation



Capital appreciation of 51.1% since listing, 7 Dec 2011



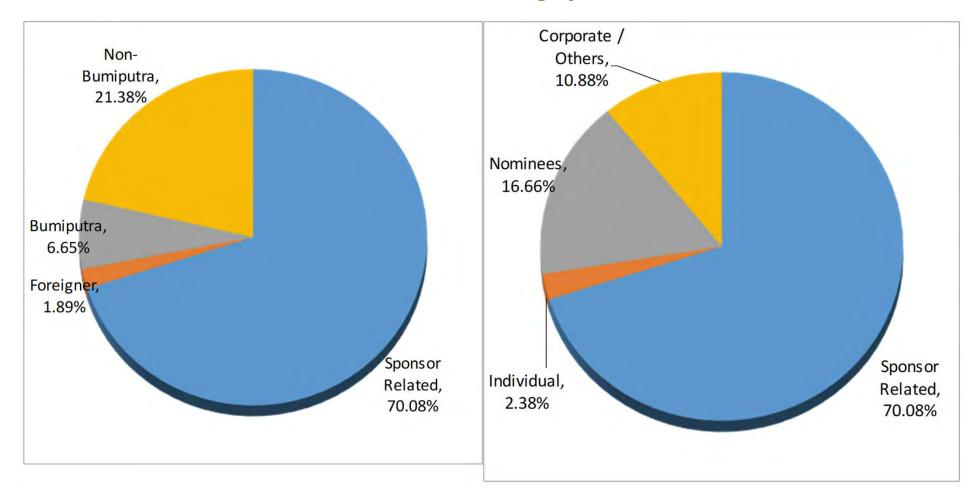
Trading Performance	31 Dec 2020	30 June 2021
Closing unit price as at 31 December 2020 / 30 June 2021	RM1.50	RM1.36
Highest traded price during the year / period	RM1.82	RM1.45
Lowest traded price during the year / period	RM1.35	RM1.26
Capital appreciation (closing price on institutional IPO price of RM0.90)	66.7%	51.1%
Market capitalization (RM'000) as at 31 Dec 2020 / 30 June 2021	4,567,961	4,144,903



Unitholders' Composition based on Unitholdings as at 30 June 2021

Type of Holders

Category of Holders



Total number of unitholders as at 30 June 2021 : 9,527 (6,475 as at 31 Dec 2020)



Top 10 Unitholders' as at 30 June 2021

No	Name	%
1	HSBC Nominees (Asing) Sdn Bhd CS (Switz) for Qatar Holding LLC	33.10
2	CIMB Group Nominees (Tempatan) Sdn Bhd Pledged Securities Account – CIMB Investment Bank Berhad for Lim Siew Choon (UCDSB-SSCA)	22.65
3	CIMB Group Nominees (Tempatan) Sdn Bhd Pledged Securities Account – CIMB Investment Bank Berhad for Tan Kewi Yong (UCDSB-SSCA)	9.25
4	Citigroup Nominees (Tempatan) Sdn Bhd Employees Provident Fund Board	7.11
5	Kumpulan Wang Persaraan (Diperbadankan)	5.61
6	UOBM Nominees (Tempatan) Sdn Bhd Pledged Securities Account for Lim Siew Choon	5.09
7	Amanah Trustees Berhad Amanah Saham Bumiputera	2.17
8	Permodalan Nasional Berhad	1.13
9	Citigroup Nominees (Tempatan) Sdn Bhd Employees Provident Fund Board (Nomura)	0.93
10	Citigroup Nominees (Tempatan) Sdn Bhd Employees Provident Fund Board (Affin-HWG)	0.85



4. Pavilion Kuala Lumpur Mall

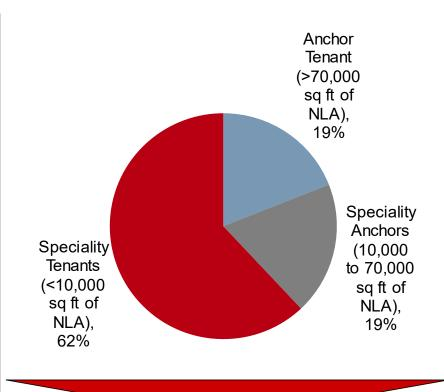


Pavilion Kuala Lumpur Mall – Tenancy Status

Top 10 retail tenants by Gross Rent

Tenant Mix by NLA

Name	Trade sector	% of occupied NLA
Parkson Elite	Departmental Store	19.0%
Dadi Cinema	Urban Leisure	4.4%
Forever 21	Fashion	1.8%
Padini Concept Store	Fashion	1.6%
Zara	Fashion	1.3%
Adidas	Fashion	1.1%
Food Republic	Food & Beverage	0.9%
Cartier	Timepiece	0.5%
Hermes	Fashion	0.3%
Richard Mille	Timepiece	0.3%
Total		31.2%



1.3m square feet of NLA

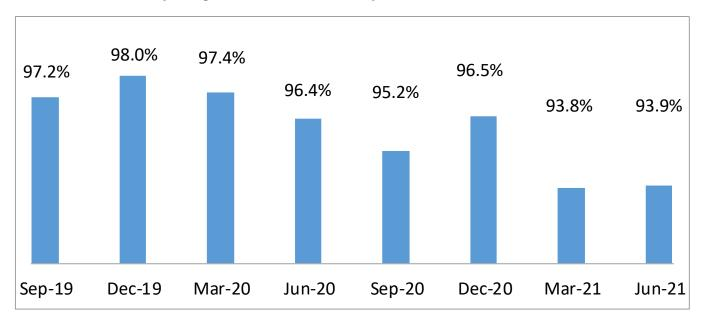
Top 10 retail tenants contributes 19.4% of Gross Rent High proportion of speciality tenants

Pavilion Kuala Lumpur mall enjoys a diverse and unique tenant base along with rising rental rates and consistently high occupancy rates

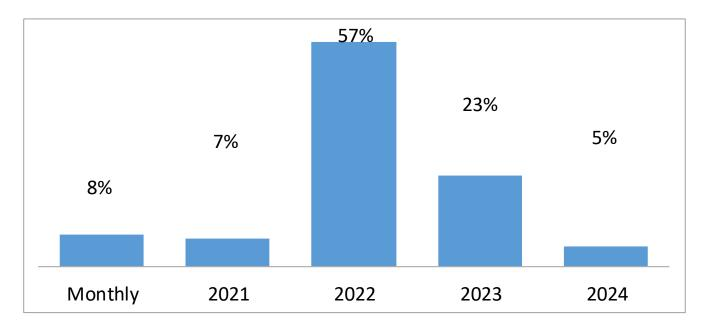


Pavilion Kuala Lumpur Mall – Tenancy Status

Occupancy rate at the end of quarter



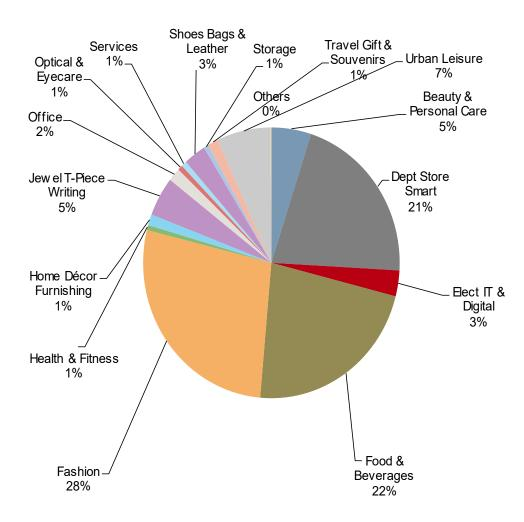
Projected tenancy expiry schedule on NLA



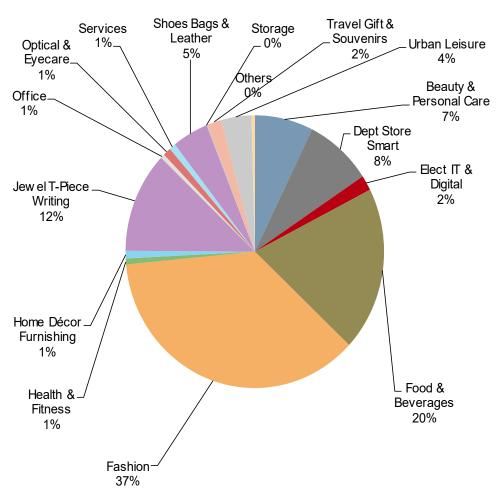


Pavilion Kuala Lumpur Mall – Tenancy Status

Trade sector analysis based on NLA



Trade sector analysis based on Gross Rental





5. Intermark Mall

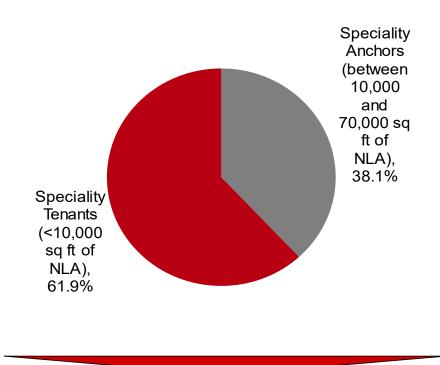


Intermark Mall – Tenancy Status

Top 10 retail tenants by Gross Rent

Tenant Mix by NLA

Name	Trade sector	% of occupied NLA
Jaya Grocer	Supermarket	16.8%
Hua Wei	П	8.0%
Primrose Hill Active Learnin	Edutainment	7.4%
MST Golf	Sports	5.9%
Sports Direct	Sports	4.9%
Sketchers	Sports	3.4%
Oriental Landmark	Food & Beverage	3.1%
McDonald's	Food & Beverage	2.9%
Hanare	Food & Beverage	2.1%
In-Colonial	Food & Beverage	2.0%
Total		56.5%



222k square feet of NLA

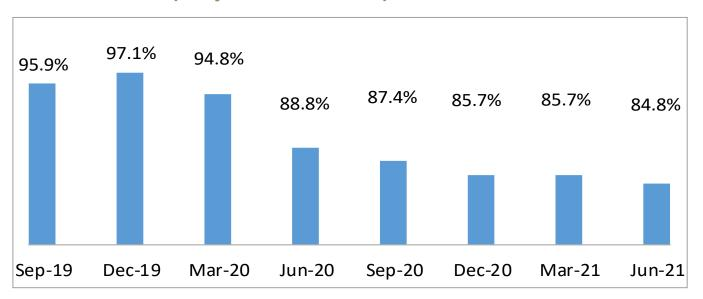
Top 10 retail tenants contributes 46.8% of Gross Rent

Intermark Mall being positioned to cater to middle income professionals, expatriate and family conveniences

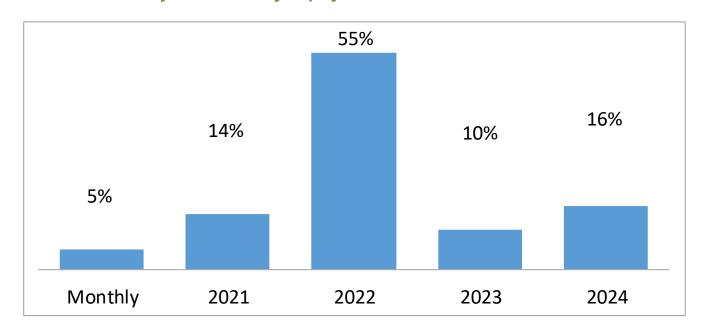


Intermark Mall – Tenancy Status

Occupancy rate at the end of quarter



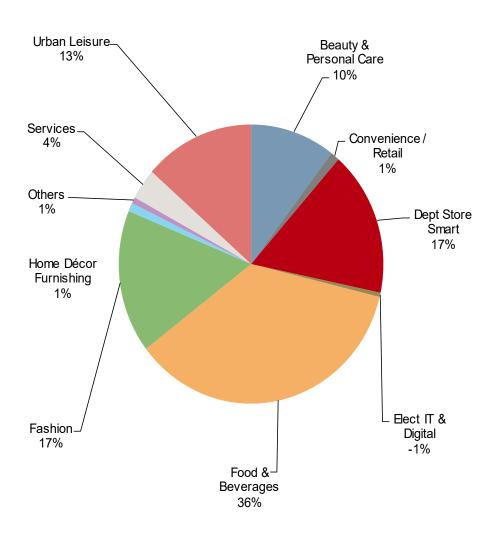
Projected tenancy expiry schedule on NLA



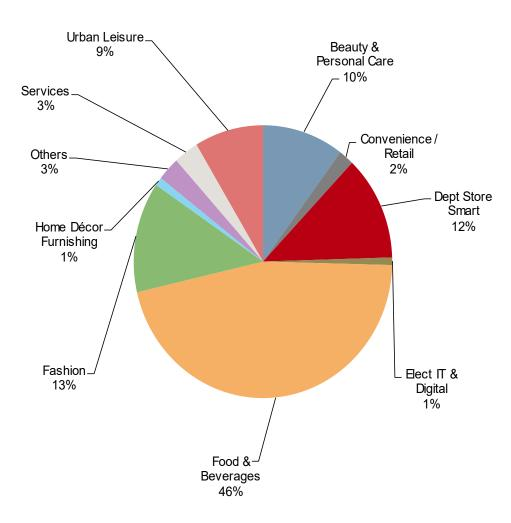


Intermark Mall – Tenancy Status

Trade sector analysis based on NLA



Trade sector analysis based on Gross Rental





6. DA MEN Mall

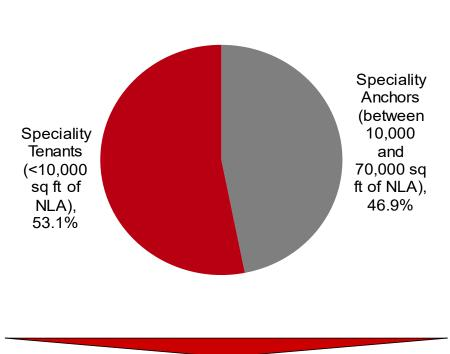


DA MEN Mall – Tenancy Status

Top 10 retail tenants by Gross Rent

Tenant Mix by NLA

Name	Trade sector	% of occupied NLA
Dadi Cinema	Urban Leisure	10.8%
Jaya Grocer	Supermarket	9.3%
Grand Harbour Restaurant	Food & Beverage	4.5%
Music Box	Urban Leisure	3.7%
Chi-X Fitness	Urban Leisure	3.6%
Mr DIY	Home Furnishing	3.4%
Home's Harmony	Home Furnishing	2.3%
Nam Heong Ipoh	Food & Beverage	1.6%
Kgrill Korean BBQ	Food & Beverage	1.2%
Swensen's	Food & Beverage	0.8%
Total		41.2%



434k square feet of NLA

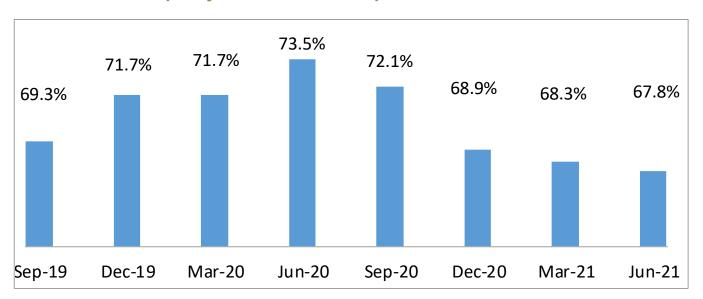
Top 10 retail tenants contributes 46.7% of Gross Rent

Da men Mall targeting offerings of F&B and edutainment, catering to middle income suburb residential, commercial and industrial clientele

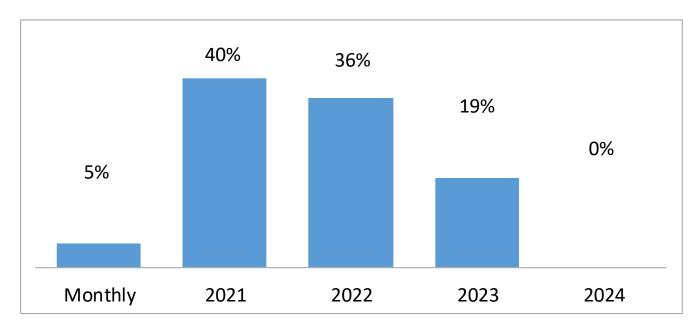


DA MEN Mall – Tenancy Status

Occupancy rate at the end of quarter



Projected tenancy expiry schedule on NLA



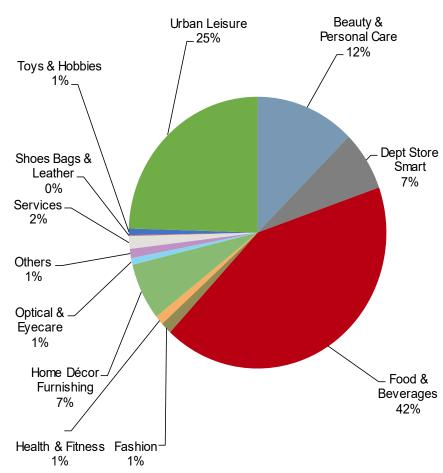


DA MEN Mall – Tenancy Status

Trade sector analysis based on NLA

Beauty & Personal Care Urban Leisure 26% Dept Store Smart 9% Toys & Hobbies 2% Shoes Bags & -Leather 12% Food & Beverages 25% Services 1% Others 1% Optical & Home Décor-Eyecare Furnishing Health & FitnessFashion 0% 4% 12%

Trade sector analysis based on Gross Rental





7. Elite Pavilion Mall

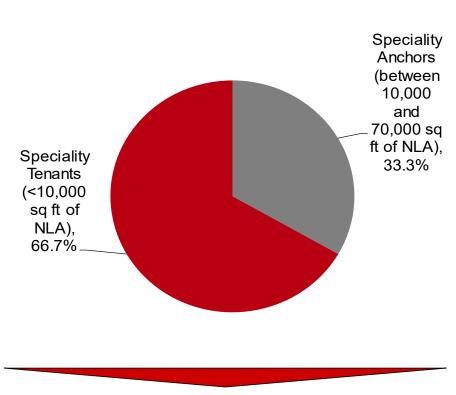


Elite Pavilion Mall – Tenancy Status

Top 10 retail tenants by Gross Rent

Tenant Mix by NLA

Name	Trade sector	% of occupied NLA
JD Sports, King of Trainer	Fashion	7.4%
Muji	Fashion	6.9%
Red Box Plus	Urban Leisure	6.7%
Toys R Us	Leisure Hobbies & Toys	6.7%
Haidilao Hot Pot	Food & Beverage	5.6%
cos	Fashion	3.9%
Coach	Fashion	3.2%
Lululemon	Fashion	2.1%
MAC	Beauty & Personal Care	1.2%
LukFook Jewellery	Jewellery Timepiece	1.1%
Total		44.8%



228k square feet of NLA

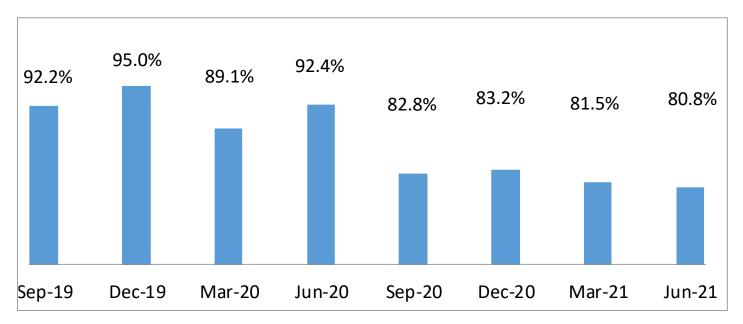
Top 10 retail tenants contributes 50.9% of Gross Rent

An extension to Pavilion Kuala Lumpur mall, it offers additional variety of shopping options

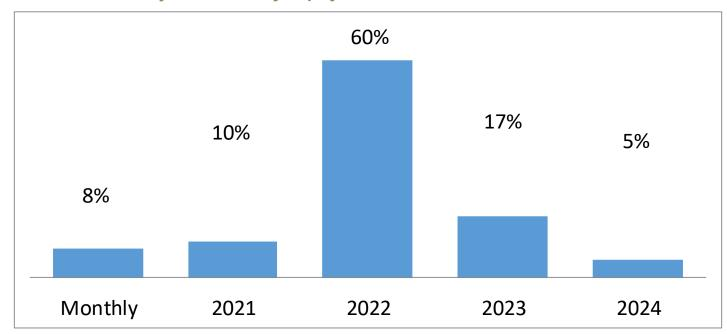


Elite Pavilion Mall – Tenancy Status

Occupancy rate at the end of quarter



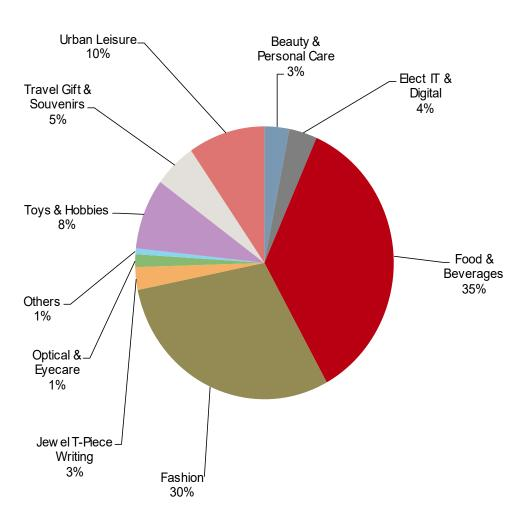
Projected tenancy expiry schedule on NLA



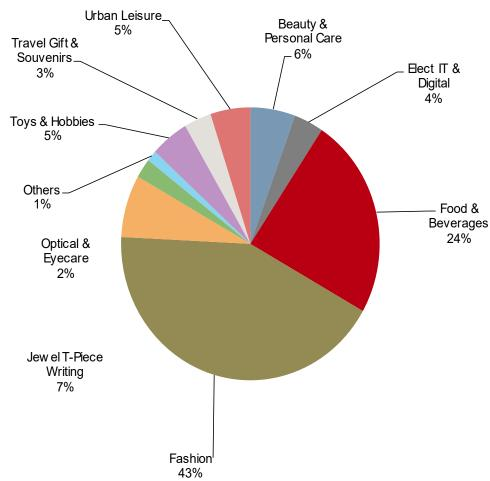


Elite Pavilion Mall – Tenancy Status

Trade sector analysis based on NLA



Trade sector analysis based on Gross Rental





8. Pavilion Tower



Pavilion Tower

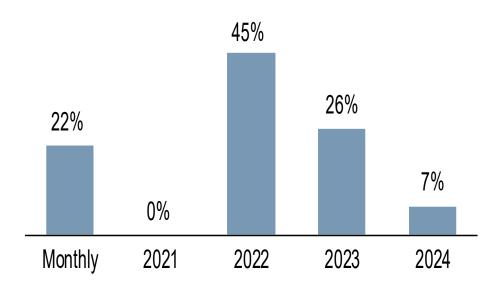
One of Kuala Lumpur's premier business addresses





86% space occupied

Projected expiry schedule on NLA



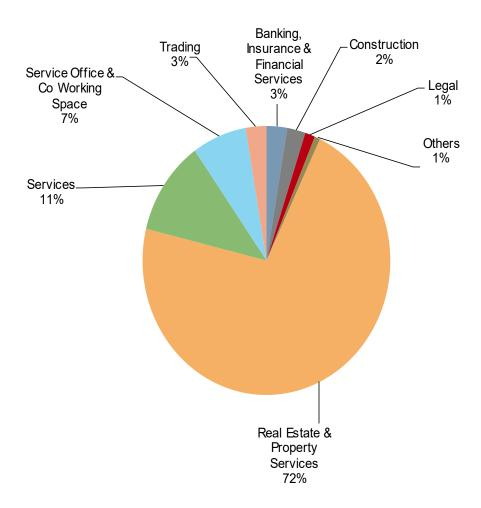
Benefits of Pavilion Tower

- Connected to Pavilion Kuala Lumpur Mall
- Tenants across multiple trade sectors, including property development, construction, retail, service office and others
- Major tenants include Malton Group, Mrail International, arcc service office and KL Metro

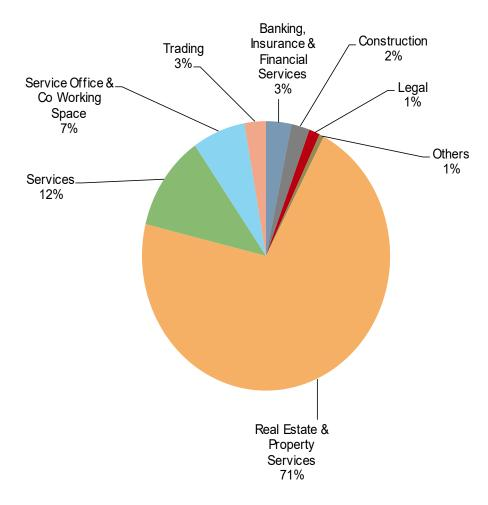


Pavilion Tower Office – Tenancy Status

Trade sector analysis based on NLA



Trade sector analysis based on Gross Rental





9. Investment Opportunities / Growth Strategies



Opportunities for future growth

Potential for acquisition growth: Rights of First Refusal





The fahrenheit88 ROFR

- Granted by Makna Mujur Sdn Bhd
- Located in Bukit Bintang opposite Pavilion Kuala Lumpur Mall
- Awaiting for intention to sell

The General ROFR

- Granted by Urusharta Cemerlang Sdn Bhd
- Future retail developments of the Sponsor
- Covers the whole of Malaysia

Pavilion REIT benefits from several ROFRs which place it in a strong position to grow its NLA in the future





Pavilion REIT Management Sdn Bhd Level 10 Pavilion Kuala Lumpur 168 Jalan Bukit Bintang 55100 Kuala Lumpur

Telephone Number: +603 – 2118 8888

Facsimile Number: +603 – 2118 8889

Email: info@pavilion-reit.com

Website: www.pavilion-reit.com

